SPENCER TECH ACAD

MY VOICE, MY SCHOOL Parent/Guardian Survey 2014 Report

HOW TO READ THIS REPORT

Each unit approx 5% Scale Color Codes (e.g. dark green ="Completely") I have opportunities to participate in making decisions that affect the whole school Survey Item % of each response category (e.g. 45% "Completely")

MEASURE SCORES

• Scores are calculated by aggregating the response items in that measure, giving more weight to those reponse items that are harder to agree with.

· Because schools are compared to other schools in the district, performance may be labeled "weak" despite having a majority of positive responses to individual items.



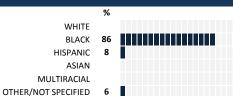
0-19 VERY WEAK

RESPONSE RATE

My School's Response Rate > 75%

- Results not reported for schools with a response rate less than 30%.
- Results not reported for subgroups of less than 10; however, subgroup responses are included in school's aggregate ("All") results.
- · Response rate estimated by dividing the school's April 2014 enrollment by total number of children parents report having at the school.

SURVEYED PARENT RACE



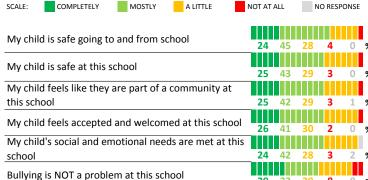
SCHOOL RECOMMENDATION

My School's Average Score

5.5

SCHOOL SAFETY

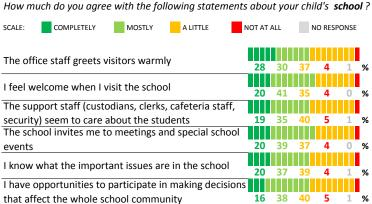
How much do you agree with the following statements about your child's school?



SCHOOL COMMUNITY

My Cohool's Coore

iviy School's Score	U	VERT WEAR



QUALITY OF FACILITIES

SCALE: EXCELLENT

My School's Score	6	VERY WEAK
-------------------	---	-----------

DON'T KNOW/DNA NO RESPONSE

How would you rate the quality of the following facilities at your school?

SATISFACTORY

Your child's classroom	28	56	4	11	0	 %
Computer lab(s)	26	57	4	12	1	 %
Library	24	58	5	13	1	 %
Gym	26	56	4	14	0	%
Food services/nutritious meals	22	51	14	12	0	%
Overall cleanliness of the school	24	5 9	4	11	2	%

PARENT-TEACHER PARTNERSHIP

My School's Score	0	VERY WEAK
-------------------	---	-----------

How much do you agree with the following statements about your child's teacher ?						
	IOT AT	ALL	N	IO RESI	PONSE	
The teacher(s) respects me	34	34	29	2	1	%
The teacher(s) does his or her best to help my child				M	I	ĺ
learn	26	41	30	2	0	%
The teacher(s) always has my child's best interest in						
mind	27	38	32	2	0	%
I am comfortable sharing my concerns with this						
teacher(s)	26	38	34	2	0	%
My child can learn a lot from this teacher(s)					Ш	_
iviy chilid can learn a lot from this teacher(s)	26	38	33	3	0	%
My child will be more successful as an adult because					Ш	:
of this teacher(s)	24	42	32	3	0	%
The teacher(s) let me know what they are working					Ш	
on in class	23	42	32	3	0	%
The teacher(s) contacts me personally to discuss my						
child (strengths, weaknesses)	24	40	32	3	0	%
The teacher(s) provides suggestions for how to						
support my child in school	24	41	33	2	0	%

ADDITIONAL ITEMS

610183

School ID -

How much do you agree with the following statements?

SCALE: COMPLETELY MOSTLY A LITTLE	NOT AT ALL NO RESPONSE
I'm happy with my child's summer learning opportunities.	24 35 36 4 1 %
I feel like grading practices in this school are fair	23 37 36 3 1 %
The children at this school respect the school staff	20 35 40 5 1 %

Network - Network 3



Office of Accountability

November 2014